Installer's Reference

Adjustable Jump

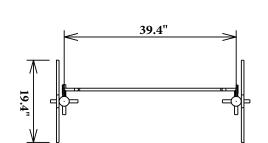
Know What's Below

As with all projects involving digging, start by knowing what is in the ground below. Underground utilities may include cable, electric, sprinklers, sewer, water, telecommunications, drainage pipes and sprinklers. You can usually accomplish this with one phone call (Dial 811) to your state's underground utility service.

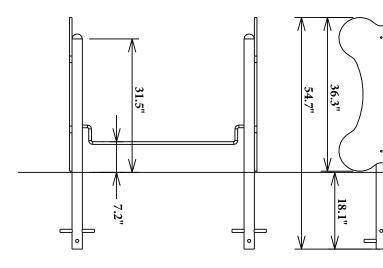
Conduct an Inventory

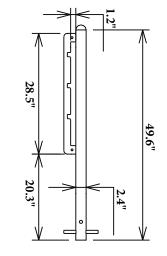
Begin installation with of hardware and parts, assuring everything you need is onsite when you begin.

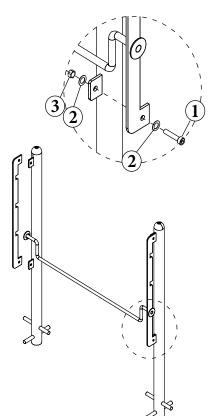
ITEM	NO.	ITEMS NAME	PICT	COLOR	QTYS		PKGS	SET
	1	Verticle Post		Blue OR Green	2	PCS	3	
	2	Adjustable Brackets/ Jump Bar		Blue OR Green	3	PCS		1
		PE B ones						
(Assembled Unit)	3		7 4	Tan	2	PCS		
HARDWARE	1		TAMPER PROOF T BOLT M10x30	ORX- 4 PCS				
	2	0	FLAT WASHER M1	/10 ⁸		PCS		
	3	()	LOCK NUT M10		4	PCS	1	
	4		TAMPER TORX- BOLT M8x35		6	PCS		
	5	0	LOCK WASHER M	8	6	PCS		
	6	0	FLAT WASHER M	8	6	PCS		

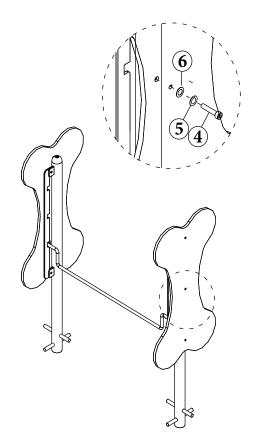












JUMP ASSEMBLY

1. TAMPER RESISTANT TORX-BOLT, M10x30 (4) 2. FLAT WASHER, M10 (8) 3. LOCK NUT, M10 (4)

BONE FACING

- 4. TAMPER RESISTANT TORX-BOLT, M8x35 (6)
- 5. LOCK WASHER, M8 (6) 6. FLAT WASHER, M8 (6)